	ACC
LL	.AJJ

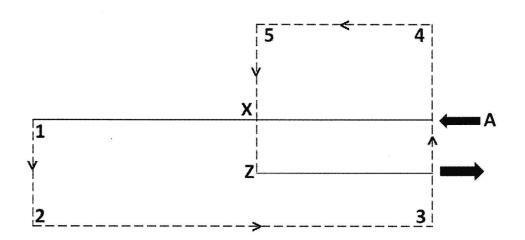
HORSE AND HANDLER TEST

HORSE #	HORSE NAME	HANDLER		
JUDGE SIGNATURE:				

Solid Line $$ $$	indicates at the WALK
Broken Line	 indicates at the TROT

Commence test at 'A'. Proceed to 'X'. Halt and show your horse. Continue when advised by the judge. Proceed around numbers 1, 2, 3, 4, and 5 and halt at 'Z'.

Show your horse. On advice from judge, leave arena.



	Judges Marks	Comments
PRESENTATION (0-15)		
Condition of coat, mane, tail, hooves (5)	2	
General Body Condition (5)		
Cleanliness and suitability of equipment (5)		
CONFORMATION (0-10)		
General balance, freedom from faults.		
MANNERS (0-10)		
Obeclience, presence.		
PACES (0-10)		
Freedom of movement. Correctness of gait.		
HANDLER (0-15)		
Neatness and suitability of dress (5)		
Control and display of horse (10)		
, TOTAL		

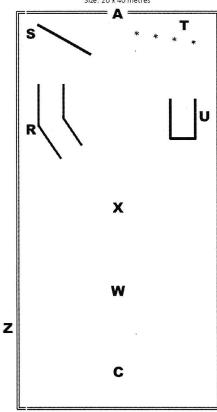
	ACC
LL	.AJJ

LONG REINING TEST

HORSE #	HORSE NAME	HANDLER
JUDGE SIGNA	TURE:	

LONG REINING ARENA PATTERN

Size: 20 x 40 metres

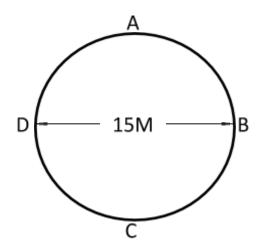


- 1. Enter at A at the walk to X. Halt and salute the judge.
- 2. X-W walk. At W, circle left at walk 10 metre diameter. At W circle right at walk 10 metre diameter.
- 3. At W, circle left at trot 10 metre diameter. At W circle right at trot 10 metre diameter.
- 4. W-C-Z at walk.
- 5. Z-W-X at walk.
- 6. Halt, immobility 10 seconds.
- 7. Through poles at R at walk.
- 8. Over pole at S at walk.
- 9. Bend around markers at T at walk leaving first marker on right.
- 10. Enter between poles at U into enclosed area. Rein back. Leave arena at free walk.

		Judges Marks	Comments
Accuracy of test and obedience of h	orse		
	(0-15)	*	
Freedom of movement and supplen	ess of		,
horse, correctness of paces	(0-10)		
Calmness and relaxation of horse		*	
	(0-10)		
General impression of handler (Tidir	ness, skills		
and control)	(0-10)		
Presentation of horse		*	
	(0-10)		
3	TOTAL		
	(out of 55)		

AHAA Queensland Championships

LUNGEING TEST 6 YEARS AND UNDER



- Stand horse on circumference of ring at A facing clockwise.
 Retire to centre.
- 2. Walk horse one complete circle plus A-B
- 3. Halt at B. Immobility 3 seconds.
- 4. Walk B-C-D-A.
- 5. Trot at A one complete circle plus A-B-C.
- 6. Walk C-D-A.
- 7. Halt at A. Approach horse and pat on neck while horse remains immobile.
- 8. Turn horse on circumference of ring at A to face anti-clockwise. Retire to centre.
- 9. Walk horse one complete circle plus A-D.
- 10. Halt at D immobility for 3 seconds.
- 11. Walk D-C-B-A.
- 12. Trot at A one complete circle plus A-D –C.
- 13. Walk C-B-A. Halt at A approach horse and pat on neck while horse remains immobile. Lead horse from the arena.

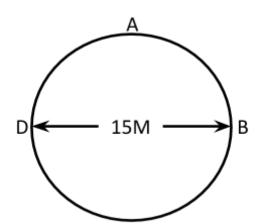
CLASS	

LUNGEING TEST 6 YEARS AND UNDER

HORSE #	HORSE NAME	HANDLER
JUDGE SIGNATURE:		

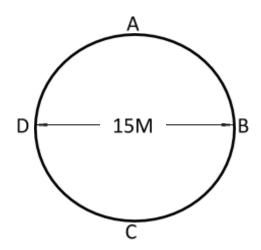
- 1. Stand horse on circumference of ring at A facing clockwise. Retire to centre.
- 2. Walk horse one complete circle plus A-B
- 3. Halt at B. Immobility 3 seconds.
- 4. Walk B-C-D-A.
- 5. Trot at A one complete circle plus A-B-C.
- 6. Walk C-D-A.
- 7. Halt at A. Approach horse and pat on neck while horse remains immobile.
- 8. Turn horse on circumference of ring at A to face anti-clockwise. Retire to centre.
- 9. Walk horse one complete circle plus A-D.
- 10. Halt at D immobility for 3 seconds.
- 11. Walk D-C-B-A.
- 12. Trot at A one complete circle plus A-D –C.
- 13. Walk C-B-A. Halt at A approach horse and pat on neck while horse remains immobile. Lead horse from the arena.

ELEMENT		JUDGES MARKS	COMMENTS
Accuracy of Test	(0-15)		
Freedom of Paces	(0-10)		
Obedience and Manners	(0-10)		
Control & Display of Horse	(0-10)		
Overall Presentation	(0-10)		
TOTAL POINTS		/55	



AHAA Queensland Championships

LUNGEING TEST 7 YEARS AND OVER



- Stand horse on circumference of ring at A facing clockwise.
 Retire to centre.
- 2. Walk horse one complete circle plus A-B
- 3. Halt at B. Immobility five seconds.
- 4. Walk B-C. Trot two complete circles.
- 5. Canter two complete circles.
- 6. C-A trot.
- 7. Halt at A. Approach horse and pat on neck while horse remains immobile.
- 8. Turn horse on circumference of ring at A to face anti-clockwise. Retire to centre.
- 9. Walk horse one complete circle plus A-D.
- 10. Halt at D immobility for five seconds.
- 11. Walk D-C. Trot at C two complete circles.
- 12. At C canter two complete circles.
- 13. C-A trot.
- 14. Halt at A approach horse and pat on neck while horse remains immobile. Lead horse from the arena.

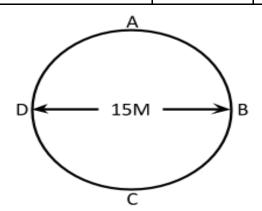
CLASS	

LUNGEING TEST 7 YEARS AND OVER

HORSE #	HORSE NAME	HANDLER
JUDGE SIGNATURE:		

- 1. Stand horse on circumference of ring at A facing clockwise. Retire to centre.
- 2. Walk horse one complete circle plus A-B
- 3. Halt at B. Immobility five seconds.
- 4. Walk B-C. Trot two complete circles.
- 5. Canter two complete circles.
- 6. C-A trot.
- 7. Halt at A. Approach horse and pat on neck while horse remains immobile.
- 8. Turn horse on circumference of ring at A to face anti-clockwise. Retire to centre.
- 9. Walk horse one complete circle plus A-D.
- 10. Halt at D immobility for five seconds.
- 11. Walk D-C. Trot at C two complete circles.
- 12. At C canter two complete circles.
- 13. C-A trot.
- 14. Halt at A approach horse and pat on neck while horse remains immobile. Lead horse from the arena.

ELEMENT		JUDGES MARKS	COMMENTS
Accuracy of Test	(0-15)		
Freedom of Paces	(0-10)		
Obedience and Manners	(0-10)		
Control & Display of Horse	(0-10)		
Correctness of Canter	(0-10)		
Overall Presentation	(0-10)		
TOTAL POINTS		/65	



IALHA/	USEF - DOMA VA	QUERA LEVEL I		
SHOW:	DATE:	COMPETITOR NUMBER —	>	
JUDGE:		FINAL PLACING —	→	
•			4	
MOVEMENTS 1 Presentation (ALL)	COMMENTS			Score
1 Presentation (ALL)			10	
2 Entrance; stop; salute			10	
3 Working walk			10	
4 Walk 9m circle - right		The state of the s	10	
5 Walk 9m circle - left			10	
6 Left turn on haunches		eracina approve transferance de la companya del companya del companya de la compa	10	
7 Right turn on forehand			10	
8 Left turn on forehand	# 1		10	600 (200) 100 100 (200)
9 Halt; rein back-min 4 steps	AND		10	
10 Trot 9m circle - right		ap on the agreement of the second of the sec	10	
11 Trot 9m circle - left	,		10	
12 Canter depart			10	
13 Canter 18m circle - right			10	
14 Walk Transition			10	
15 Right turn on haunches			10	
16 Canter depart			10	
17 Canter 18m circle - left	The state of the s		10	
18 Stop; rein back min 6 steps	The state of the s		10	
19 Long walk; Halt; Salute			10	
20 OVERALL IMPRESSION			10:	
		MAXIUM TOTAL POINTS →	200	
OVERALL COMMENTS		Total Sc	ore →	

al

LEVEL 1 – BASICO – DESCRIPTION OF PATTERN

Figure 1:

Enter the arena at A at the canter. Canter A to C. At C stop, settle and salute the judge (s). After signal from judge(s) walk from C, D, E, G, B.

Figure 2:

At B, turn right and walk to C. At C, make a 9m circle to the right. At C, make a 9m circle to the left. At C, walk to D and to L, turn on haunches to the left 180 and continue to E.

Figure 3:

At E, turn on forelegs 180 to the right. Walk to L, turn on forelegs 180 to the left and walk to D.

Figure 4:

At D, stop for 4 seconds. Reinback a minimum of 4 steps. Walk forward. At D, start working trot to E, G, B and C. At C, make a 9m circle to the right. At C, make a 9m circle to the left. At C, transition to a collected trot and continue to D, E and F.

Figure 5:

At F, start canter and canter around the arena to J. At J, make an 18m circle to the right. At J canter to L. Before D, transition to the walk and continue to E. At E turn on haunches 180 to the right and continue to D.

Figure 6:

After D and before L, start canter and continue to J. At J, make an 18m circle to the left.

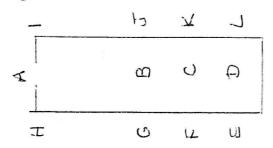
Figure 7:

At J, continue canter to I, A, C. At C, make a fast stop* and reinback immediately a minimum of 6 steps. After reinback, long walk to D, stop and salute judge(s).

Figure 8:

After signal from judge(s) depart the arena at working walk.

*NOTE: The fast stop prescribed herein is NOT a sliding stop that is performed in the United States reining shows.



EXHIBITION TEST

Aim: To give a performanc allowed.

Horse # Horse Name

Time permitted: Approximately 6 minutes.	nce that is entertaining to an audience. Riders/owners' choice of performance. More than one horse and/or rider/handler

Rider

Criteria	Marks Maximum	ks Actual	Comments
Audience appeal/entertainment value	40		
General impression of horses' training (correctness of paces & movements, degree of difficulty, lightness, ease & confidence etc)	30		
General impression of handlers' performance (correctness & effectiveness of aids etc)	10		
Choreography & Music (suitability of music, artistry, harmony etc)	10		
Costume (suitability, audience appeal etc)	10		
TOTAL	100 %	%	

Judge's signature:

WORKING STOCK HORSE PATTERN

Divisions 3&4

- 1. Walk to Judge.
- 2. Trot over cavaletties and proceed to centre of figure of eight.
- 3. Trot or canter two figures of eight. Right circle first.
- 4. Trot or canter under control around barrels right barrel first, staying as close as possible, but not touching the barrels.
- 5. STOP between the rails and side pass left and right.
- 6. Trot back towards the judge over cavaletties and STOP. Back up two to three steps and then walk to Judge.

